

Thank you for downloading this product! I greatly appreciate your business.

By downloading, you agree to the terms of use. This download is to be used in a single classroom or home school setting. No part of this document may be distributed, posted on the internet, sold, copied or edited without the direct permission of the teacher author. All clip art & fonts are protected by copyright. Violations are subject to the penalties of the Digital Millennium Act. Please contact me at pamela@mrspspecialties.com with any questions or comments.




Let's connect:















Which animals live in the zoo?




©Mrs. P's Specialties




The giraffe lives in the zoo.

©Mrs. P's Specialties



The elephant lives in the zoo.



Cut off this side of the line



The monkey lives in the zoo.

©Mrs. P's Specialties




The koala lives in the zoo.

©Mrs. P's Specialties



The lion lives in the zoo.

©Mrs. P's Specialties





The alligator lives in the zoo.


©Mrs. P's Specialties













The bear lives in the zoo.











Cut these pictures out, laminate and attach them to the last page of the book, "Zoo Animals." I use hook and loop Velcro to attach the pictures.









How many animals live in this zoo?

©Mrs. P's Specialties




How many giraffes do you see? I see l giraffe.

Cut off this side of the line




How many elephants do you see? I see 2 elephants.

Cut off this side of the line



How many monkeys do you see? I see 3 monkeys.

©Mrs. P's Specialties




How many gorillas do you see? I see 4 gorillas.

Cut off this side of the line



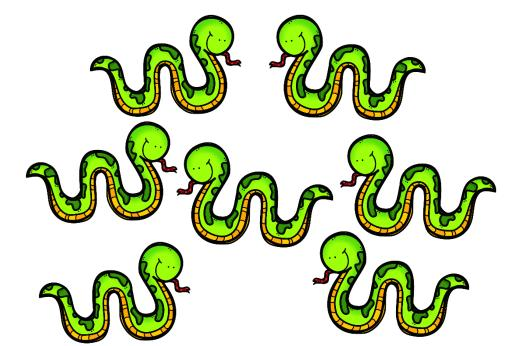
How many lions do you see? I see 5 lions.


Cut off this side of the line

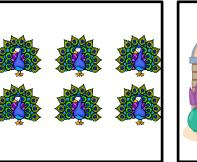



How many peacocks do you see? I see 6 peacocks.

©Mrs. P's Specialties






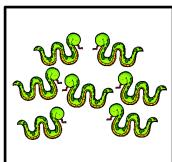





How many snakes do you see? I see 7 snakes.












Cut these pictures out, laminate and attach them to the last page of the book, "Count The Zoo Animals." I use hook and loop Velcro to attach the pictures.




What Do The Animals Eat At The Zoo?





What do animals eat at the zoo?

©Mrs. P's Specialties




What does the gorilla eat? He eats fruit and vegetables.

©Mrs. P's Specialties



What does the monkey eat? He eats bananas and leaves.

©Mrs. P's Specialties




What does the giraffe eat? He eats leaves, hay and carrots.

Cut off this side of the line




What does the bear eat? He eats fish.

©Mrs. P's Specialties




What does the snake eat? He eats mice, fish and frogs.







What does the turtle eat? He eats plants, fish and worms.

©Mrs. P's Specialties












What does the elephant eat? He eats grass and fruit.












Cut these pictures out, laminate and attach them to the last page of the book, "What Do The Animals Eat At The Zoo?" I use hook and loop Velcro to attach the pictures.







Who are zoo keepers?

©Mrs. P's Specialties



Zoo keepers are people that work at the zoo.

Cut off this side of the line



Zoo keepers can be men or women.

Cut off this side of the line




Zoo keepers tell people about the animals and how they live.

©Mrs. P's Specialties




Zoo keepers let people see and touch some animals up close.




©Mrs. P's Specialties



Zoo keepers feed the animals.



Cut off this side of the line



Zoo keepers tour the zoo with students during a field trip.

©Mrs. P's Specialties














Zoo keepers clean the animal cages and enclosures.



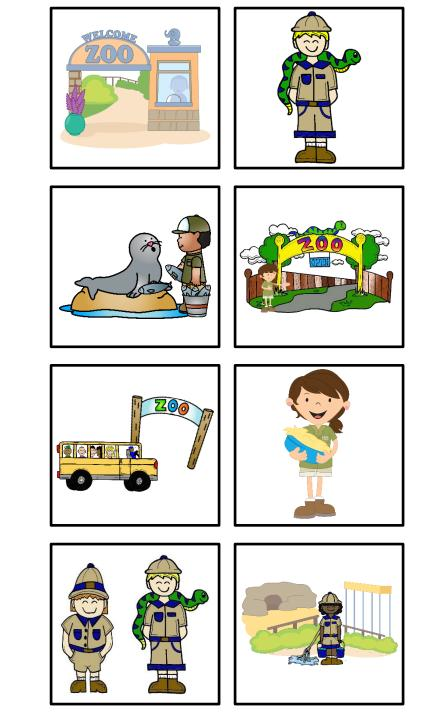








Cut these pictures out, laminate and attach them to the last page of the book, "Zoo Keepers." I use hook and loop Velcro to attach the pictures.



This product is copyrighted by Pamela Petralia, author of Mrs. P's Specialties. All Rights Reserved. Sharing, copying, editing, distributing, selling, and posting on a website is prohibited unless permission from SPED Consulting LLC. is granted. Violators will be prosecuted to the full extent possible as stated by the Digital Millennium Copyright Act. For individual or Single Classroom use only!



This resource is NOT an open education resource and therefore may not be shared in part or whole as part of the US department of Education's go open campaign. Uploading it to a school server, county server, or other platform such as Amazon Inspire to be shared with other educators is against copyright terms.

You may digitally provide the material to a student on a student specific, private platform. You may not upload this resources to an all accessible drive. EXAMPLE: Assigning the activity to a student in Google Classrooms is okay. Posting this activity in a Google drive for all of the teachers in your building or team to use, not okay.

Click the pictures to access the Boom Deck for that book.

